



Model 1220

Automated "Two-Pressure" Humidity Generation System

Model 1220 Automated "Two-Pressure" Humidity Generation System

FEATURES

- Traceable to SI ¹
- 0.6% of Reading RH Uncertainty ⁶
- No Refrigerants Thermoelectric Cooling/Heating
- Based on the NIST "Two-Pressure" Principle
- ControLog[®] Embedded Automation Software
- Automatically Applies Enhancement Factors
- HumiCalc[®] with Uncertainty Mathematical Engine
- Generate Multipoint Profiles
- Test Chamber 8" x 8" x 8"
- Flow Capability of 20 L/min
- Multi-point Touch Display
- Window Door Option is Available

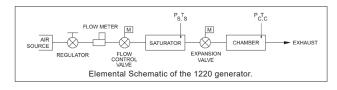
DESCRIPTION

The **1220** Humidity Generation System is a self-contained system capable of producing atmospheres of known humidity using the fundamental "two-pressure" principle. This system is capable of continuously supplying relative humidity, dew point, frost point, parts per million, or other calculated values for instrument calibration and evaluation as well as for precision environmental testing. This system will automatically generate manually entered humidity and temperature set points as well as user created multipoint profiles. All desired humidity's, temperatures, flow rates, and time intervals may be programmed. The 1220 humidity generating system incorporates a test chamber, with internal dimensions of 8" x 8" x 8". Test chamber pressure range is ambient. Access is available through one 1.875" diameter port located on the right side, for probes, cables, sample tubes. The test chamber accommodates various solidstate sensors, sensing systems, chilled-mirror hygrometers, as well as material samples for environmental testing. Virtually any humidity and temperature may be generated, for long periods of time, within the operational limits of the generator. The output or recording of the device under test may then be compared with the generator's data for analysis.



PRINCIPLE OF OPERATION

The "two-pressure" humidity generation process involves saturating air or nitrogen with water vapor at a known temperature and pressure. The saturated high-pressure air flows from the saturator, through a pressure reducing valve, where the air is isothermally reduced to test pressure at test temperature. Humidity generation is dependent on the measurement of temperature and pressure, not on the amount of water vapor measured in the air. System uncertainty is determined by the temperature and pressure uncertainties, and on the stability and uniformity of the measurements. When setpoint equilibration has been reached, the indication of saturation temperature, saturation pressure, test temperature, and test pressure, are used in the determination of all hygrometric parameters.



COMPUTER/CONTROL SYSTEM The 1220 Humidity Generation System encompasses

I he **1220** Humidity Generation System encompasses a high-performance stand-alone Control System that performs all functions required for humidity generation and control. The Control System employs 24 bit I/O modules with integrated signal conditioning to acquire data and uses USB and serial interfaces to transducers and stepper motors to control the operation of generating humidity. **Temperature Control:** Ultra stable temperatures are attained through solid-state thermoelectric cooling and heating of a circulating fluid that jackets the test chamber and associated humidity generation components. Chamber and saturation temperatures are governed by this medium which is computer controlled at values between 5 °C and 60 °C using PID (proportional-integral-derivative) algorithms.

Pressure and Flow Control: Pressure control and mass flow control are accomplished through computer actuation of electromechanical valve assemblies. Saturation pressure and mass flow are measured continuously and controlled using PID algorithms similar to those employed in temperature control.

Calibration: Proper calibration of the temperature and pressure transducers ultimately determines the accuracy of the generator. The humidity generator employs an integrated software calibration scheme allowing the **1220's** probes and transducers to be calibrated while they are electrically connected to the humidity generator. Coefficients for each transducer are calculated by the computer and stored to memory.



Multi-point Touch Screen for quick and easy data inputs.

CONTROLOG FEATURES

ControLog is an embedded software application that fully automates the operation of the **1220** Humidity Generation System and allows various device connections through a number of different interfaces. ControLog uses Thunder Scientific's HumiCalc with Uncertainty as its mathematical engine for computing all humidity values and real-time uncertainties. Data from the generator and attached devices is automatically retrieved and stored for viewing in either numerical or graphical format in real time or post process. Data can be transferred off the system via a USB drive for further viewing, post processing and printing using an external PC.

Key features of the of the ControLog software are:

• **Data:** ControLog stores data into individual data sheets (tab). Each data sheet contains a spreadsheet type view that consists of a date/time stamp and the measured data items corresponding to that date/time stamp. Data sheets consist of three similar but different types: Device Data, File Data and Data Summary. Each type has the same spreadsheet type view and operation, but all three have different data sources.

• **Graphing:** Graphing is a powerful tool used to view previously recorded data or to monitor the current data in real-time. The graph works hand in hand with the data sheets. While the generator is in operation, data sheets store the most recent data points from the generator and or connected devices at the desired interval. A graph can be used to create a visual picture of this stored data.

• **Profiling:** The Auto Profiling feature is very similar to the Generate mode with the main exception that profiling relies on a predefined list of setpoints referred to as a profile. The user configurable profile is used as ControLog's road map during Auto Profile operation. It defines which setpoint values to go to, at what rate to go from one setpoint to another, and how long to stay at a specific setpoint before moving to the next setpoint.

• Device Interface: ControLog supports a customizable interface that works with most devices. ControLog will allow the user to create a new device connection using the "Connection Wizard" or open previously saved connections. The wizard will open a separate dialog window containing various steps that will guide the user in defining the communication required to receive the desired data items from the device. The user can create as many (up to 60) or as few data items as they see fit for any one device. Each data item can be uniquely named and once connected will be recorded in its own data sheet. ControLog also allows the user to save these interfaces for future use.



The **1220** Humidity Generation System incorporates a fluid jacketed test chamber with internal dimensions of 8" (203 mm) x 8" (203 mm) x 8" (203 mm).

Model 1220 Automated Humidity Generation System

SPECIFICATIONS¹

0. = 000	
Relative Humidity Range: 1	0 to 95 %RH, 1 to 20 L/min
Relative Humidity Range:	95 to 98 %RH, 1 to 10 L/min
Frost Point Temperature Range:	22.0 to 0 °C
Dew Point Temperature Range:	24.5 to 59 °C
Chamber Fluid Temperature Range: ²	5 to 60 °C
Chamber Fluid Temperature Range: ² Chamber Fluid Temperature Control Stability: ³	0.002 °C
Chamber Temperature Uniformity: ⁴	0.05 °C
Chamber Fluid Temperature Heating/Cooling Rate:	
Gas Type:	Air or Nitrogen
Gas Pressure Rating: (MAWP)	175 psiG
Gas Flow Rate Range:	1 to 20 L/min
Gas Flow Rate Specification:	5% of full scale
Saturation Pressure Range:	Ambient to 160 psiA
Saturation Pressure Specification:	0.02% of full scale
Test Chamber Pressure Range:	
Display Resolution:	0.001
Test Chamber Dimensions:	03 mm x 203 mm x 203 mm)
Access Port: Ø1.875" (47	7.6 mm) located on right side
Physical Dimensions: 16.1" H x 27.9" W x 19.2" D (40	09 mm x 708 mm x 487 mm)
Weight: (Generator Only)	150 lbs (68 kg)

UNCERTAINTY 5 & 6

RH Uncertainty: 10 to 95 %RH, 5 to 60 °C, @ 20 L/min	0.6% of reading
RH Uncertainty: 95 to 98 %RH, ±10 °C of Ambient, @ 10 L/min	0.6% of reading
Frost/Dew Point Uncertainty: < 0 °C	0.05 °C
Dew Point Uncertainty:	0.08 °C
Temperature Uncertainty: 5 to 60 °C	0.031 °C
Test Chamber Pressure Uncertainty: Ambient	0.007 psiA

UTILITIES

Electrical Power:	100-240 V~, 5 A, 50/60 Hz
Gas Supply:	175 psiG @ 20 L/min

ENVIRONMENTAL

Operating Temperature:	15 to 30 °C
Storage Temperature:	10 to 50 °C
Humidity:	Non-condensing

1. Traceable to the International System of Units (SI) through a national metrology institute (NIST) recognized through a CIPM MRA.

2. Only the heat transfer fluid circulating around the chamber is controlled to setpoint via the saturation temperature probe. Chamber temperature inside the chamber may vary depending on door configuration, setup, and uniformity.

3. Temperature Control Stability is defined as the standard deviation over a 10-minute period, as measured by the saturation temperature control sensor after being at point for 60 minutes.

4. Chamber Temperature Uniformity is defined as the maximum temperature difference between any two locations at a single point in time. Locations are within one inch of the chamber wall and within two inches of the chamber door.

5. Chamber pressure at 1 atmosphere, Uncertainty values represent an expanded uncertainty using a coverage factor, k=2, at an approximate level of confidence of 95%.

6. Uncertainty is based on the worst-case value from the 1220 uncertainty analysis.

Note: The specifications listed, and the information provided are subject to change without notice.

THUNDER SCIENTIFIC ® is the registered trademark of Thunder Scientific Corporation.

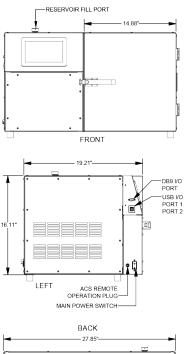
HUMICALC ® and CONTROLOG ® are registered trademarks of Thunder Scientific Corporation.

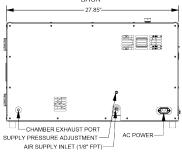
For More Information or to Place an Order Contact:

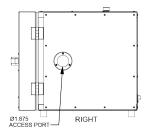
Thunder Scientific®

623 Wyoming Blvd. SE • Albuquerque, New Mexico 87123-3198 Ordering: 800.872.7728 • Tel: 505.265.8701 • FAX: 505.266.6203

www.thunderscientific.com







Dimensions are excluding feet, handle, and other protrusions. Other custom options are available.